# **MOUNT WAVERLEY PROFILE**

### **Clearance Rate**



Suburb



Metro Melbourne

# Days on Market

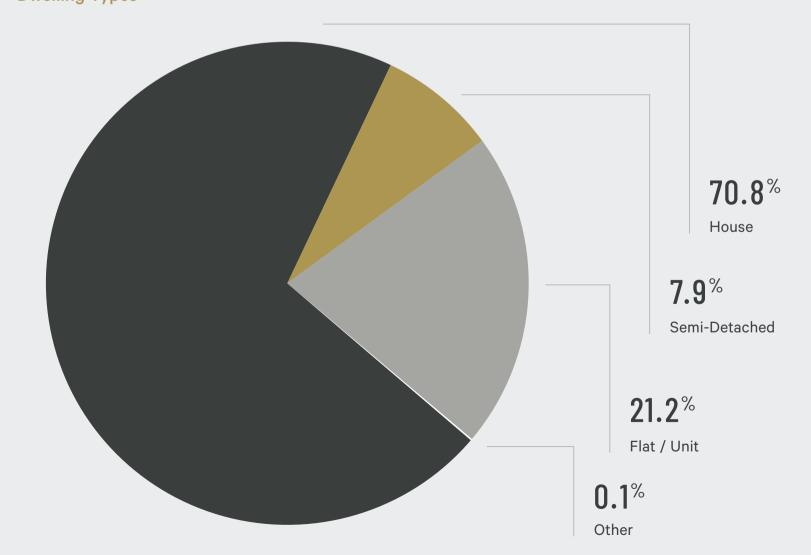


Suburb



Metro Melbourne

# **Dwelling Types**



# HOUSES

### **Median Sale Price**



\$1,370,000

Suburb



\$860,000

Metro Melbourne

# **UNITS**

### **Median Sale Price**



**h** \$1,030,000

Suburb



**b** \$639,000

Metro Melbourne

#### **Median Rent**



\$510

Suburb



\$460

Metro Melbourne

#### **Median Rent**



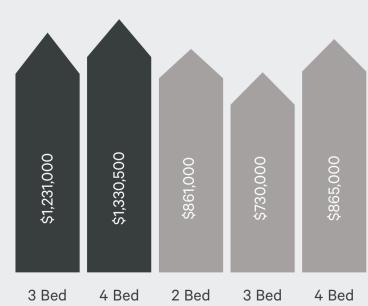
Suburb



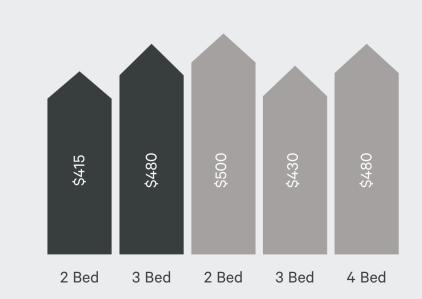
**曲 \$430** 

Metro Melbourne

## **Median Sale Price**



## **Median Rent Price**



Suburb

Melbourne